







A world of ideas, solutions and proposals dedicated to your New Holland machine. Their purpose is to improve the aesthetics, protection and comfort of your working environment. Thanks to New Holland accessories, you can personalise your machine, adapting it to your needs and enriching it by adding superior equipment.

New Holland accessories offer an unlimited choice of products and instruments. This level of quality can only be found in genuine New Holland parts. Our goal is simple: improving your working environment with new features.

NEW HOLLAND GENUINE ACCESSORIES

Issued 2021

CONTENT

TRACTOR OVERVIEW
CAB COMFORT
Driver's Seats / Passenger Seats / Seat Covers / Floor mats
ALL CLEAN
Wipers
LIGHTING
Working lights / Beacon lights
CAB FILTER
Carbon / Pollen Filters
ALLROUND VIEW
Mirrors
CAB EQUIPMENT
Radios / Steering wheels / Safety-reversing alarms
PRECISION FARMING
PLM
FRONT AND REAR EQUIPMENT
Drawbar / Trailer hitch / Fender extensions
HARVESTING OVERVIEW
HARVESTING ACCESSOIRES
CR and CX Combines / Forage Harvester / Large Square Balers

All pictures shown in this catalogue are for illustration purpose only. Actual product may vary due to product enhancement, specification and machine application.

NEW HOLLAND OVERVIEW TRACTORS

To be successful in your farming business you need your machines to be powerful, easy to use and capable of performing at their best in the toughest conditions. You need technologies that cut your fuel consumption and operating costs. You need to work fast and efficiently. New Holland helps you meet these demands with innovative technologies created from listening to what customers need. We also know that stock product to fit your expectations need to be enriched with additional equipment. Below you can find machines and accessories for your comfort and better efficiency.

The allocation of part numbers to models in this catalogue is intended to be a guideline. Your dealer will check the actual compatibility with your machine based on a serial number.

T5 AC



T5 EC

EC - TIER 4B



AC - STAGE V

T5.110 T5.120 T5.130

T5.140

T5.110 T5.120

T5.100

T6



EC - TIER 4B - M Y18	DC - TIER 4B	AC - TIER 4B - MY18
T6.125	T6.145	T6.145
T6.145	T6.155	T6.155
T6.155	T6.165	T6.165
T6.165	T6.175	T6.175
T6.175	T6.180	T6.180
T6.180		

T7 SWB



AC - TIER 4B - MY18	CLASSIC - TIER 4B - M Y18	SIDEWINDER II – TIER 4B – MY18
T7.175	T7.165	T7.175
T7.190	T7.175	T7.190
T7.210	T7.190	T7.210
T7.225	T7.195S	T7.230
	T7.210	
	T7.215S	

T7 LWB



T7 HD

AC - STAGE V

T7.290 T7.315



T8 GENESIS

GENESIS - STAGE V

T8.350

T8.380

T8.410

T8.435



T9

Stage 4B

T9.390

T9.450

T9.505

T9.560

T9.615

T9.670

Accessories shown in this catalogue are only proposals for selected models. Please refer to nearest dealer for exact selection for your machine.









Given the long hours you spend in your cab, making sure you are more comfortable is one of our main priorities. This is why we have created adaptable seats with enhanced back support that reduce vibrations by up to 40%. You can boost your productivity, comfort and safety, thanks to genuine seats dedicated to your machine. Upgrade your machine for your comfort and safety.



color is different

47940061

Deluxe fabric/leather

Heating/Climatization system
For GARU tractor
Air suspension

T7 SWB		T7 LWB	de	T7 HD	
T5 AC	1	T5 EC	200	T6	de



47940099	ì
Deluxe fabric/leather	
Heating system	

For GARU tractor Air suspension

T5 AC	1	T5 EC	450	T6	60
T7 SWB	e co	T7 LWB	of the	T7 HD	-





Comfort for the operator (Vibration Reduction System seats)

Reduce vibrations by up to 40% with added back support and numerous customizable settings.



Carefully designed for hours of use on the field.

Long hours spent in your machine require a special design to keep you in good health.



Remember to check your seat!

The seat is one of the machine elements used every time you use your machine. After many hours of usage, you should check your current seat and replace if needed to avoid any physical or health problems.

NEW HOLLAND SEATS RANGE



47940097

Deluxe fabric

For GARU tractor Air suspension





47940093

Deluxe fabric/leather

Heating/Climatization system For GARU tractor Air suspension

T5 AC	1	T5 EC	ATT.	<u>T6</u>	600
T7 SWB	æ.	T7 LWB	oct.	T7 HD	000





47940038

deluxe fabric

For MTA tractor Air suspension

T5 AC	4	T5 EC	250	T6	60
T7 SWB		T7 LWB	de la	T7 HD	eille.



47940250

deluxe fabric

For MTA tractor Air suspension

T5 AC	T5 EC	T6 👸
T7 SWB	T7 LWB	T7 HD

Pictures shown here are for illustration purpose only. Please see your local dealer for model applicability and correct PN for your machine.



47940252

deluxe fabric/leather

Heating seat For MTA tractor Air suspension

T5 AC	T5 EC	T6 6
T7 SWB	T7 LWB	T7 HD



47940041

deluxe fabric

For GARU tractor Air suspension

T5 AC	1	T5 EC	450	<u>T6</u>	60
T7 SWB	a de	T7 LWB	de la	T7 HD	000



color is different

48015958

deluxe fabric/leather

Seat heating For MTA tractor Air suspension

T5 AC	T5 EC	<u>T6</u>	-
T7 SWB	T7 LWB	T7 HD	diffe



color is different

48015942

deluxe fabric/leather

Seat heating For GARU tractor Air suspension

T5 AC	T5 EC	de	T6	60
T7 SWB	T7 LWB	det	T7 HD	do



47940098

deluxe fabric

For GARU tractor Air suspension

T5 AC	T5 EC	T6 👸
T7 SWB	T7 LWB	T7 HD



47940043

deluxe fabric

For GARU tractor Air suspension



47934814

standard/fabric

Mechanical suspension




47946277

deluxe fabric

Air suspension Same as PN 47946272 but armrest A60/380

T5 AC		T5 EC	1	T6	60
T7 SWB	£	T7 LWB	det	T7 HD	de









47946272

deluxe fabric

Air suspension Same as PN 47946277 but armrest A60/320

T5 AC	T5 EC	T6
T7 SWB	T7 LWB	T7 HD



example photo: actual color is darker

47946264

standard/fabric

Air suspension

T5 AC	T5 EC	1	T6	60
T7 SWB	T7 LWB	del	T7 HD	diffe



48157412

deluxe fabric

For GARU tractors Air suspension

T5 AC	T5 EC	T6 6
T7 SWB	T7 LWB	T7 HD 🦚







Comfort

Instructor seats designed to provide the best comfort to your passengers.



Security

Respect all the rules for security on the road and include seat belts.



Quality

Guarantee of Genuine parts.

NEW HOLLAND PASSENGER SEAT

Is important to ensure the security of your passengers, with our instructor seats, be sure that all parameters and rules are respected. They are designed to offer the best comfort and do not take too much space inside the cab.



47940272

grey leather

Seat cover SIMILEO 73329427 Seat cover AIRCO 73326788





47564636

blue fabric


Seat cover SIMILEO 47956353 Seat cover AIRCO 47956352

T5 AC	T5 EC	-	T6	60
T7 SWB	T7 LWB	det	T7 HD	do





To further enhance your comfort, check out our 2 ranges of covers designed to fit your cab perfectly: AIRCO RANGE and SIMILEO RANGE.









Operator comfort

A pleasant work environment will boost your comfort and please your eyes during hours spent in the machine. Learn about our range of different seat covers for each of your needs.



Low maintenance

Easy to clean, the seat covers can be machine washed at 30° but please do not tumble dry. The Simileo imitation leather range can simply be wiped down while in the cab.



Quality

Handmade products, produced in France and Europe.

NEW HOLLAND SEAT COVERS











Made to resist to aggressive environments
All genuine carpets are resistant to UV, mildew and low temps. They are reinforced where needed - where you step to get in the cab. For the dirtiest environments, rubber floor mats are the perfect option.



Strict quality controls before packaging of each product ensure that you receive best quality New Holland Accessories. All the products are tailor made and fit perfectly to each cab.



New Holland floor mats are especially designed for your machine. They protect your floor from dirt, moisture and water while ensuring greater comfort for you during hours spent in the field. All carpets are made with best quality materials to facilitate cab maintenance and cleaning while resale value is maintained.


NEW HOLLAND FLOOR MAT











For optimum safety and comfort, wiper efficiency is essential. The wipers must perfectly clear the entire surface of the windscreen, withstand extreme temperatures (from -30 to +80 $^{\circ}$ C) and the mechanical constraints of the wind and the weight of snow. They must offer a clear field of vision in all situations.

FRONT/REAR WIPER





New Holland wipers are made entirely from metal fitted with a flexible rubber blade

Our blades are tested under extreme conditions to guarantee extended service life, work comfort, visibility and high quality wiping during the entire lifespan of the product.



Clear view in all conditions

The metal frame ensures constant pressure on the area to be cleaned (+1000 pressure points), providing perfect visibility and silent wiping in extreme weather conditions.



When should the windscreen wipers be replaced?

Weather elements such as heat, frost and UV rays, together with dirt and dust, cause wear to the wipers which can cause damage to the glass elements. To guarantee optimum safety and visibility, New Holland recommends replacing the wipers at first sign of rubber damage.

NEW HOLLAND WIPERS

FRONT WIPER



REAR WIPER









LED 5.000°K - 6.000°K Mid-day Sun 5.500°K **HD** 4.000°K Halogen 3.000°K Candlelight 1.000°K

FRONT / REAR





47608140	
Led	

T5 AC	TS EC	T6 6
T7 SWB	T7 LWB	T7 HD



47608966	
Led	

T5 AC	3	T5 EC	-	T6	60
T7 SWB	de 1	T7 LWB	de 1	T7 HD	do



Colour temperature is a charateristic of visible light. Like temperature, it is measured in Kelvin (°K). The human eye functions more effectively when viewing objects illuminated by a light source with a colour temperature close to that of natural daylight. A work light with a higher colour temperature will help prevent machine operator fatigue, meaning a safer and more productive work environment.



Reduced power consumption reduces consumption by 50% compared to Halogen.



Long life span
LED lighting is designed to last
the life of the machine (no upkeep



Higher color temperature: less eye fatigue.



Vibration dampened to survive harsher working environments.

NEW HOLLAND WORKING LIGHTS

FRONT REAR







		examp	le photo				
	47608140						
Led							
T5 AC	<i>#</i>	T5 EC	A	<u>T6</u>	60		
T7 SWB	ø.	T7 LWB	000	T7 HD	000		



HALOGEN BEACONS
A FACTORY-ORIGINAL REPLACEMENT







Optimum protection against dust and humidity

The high protection rating (IP65) of New Holland flashing beacons offers excellent weatherproofing against external elements including dust and water.



Light intensity: + 30 %

The New Holland flashing beacon consists of an LED group which ensures optimum distribution of the light beam and high visibility. Tests show that New Holland beacons give out 30 % more light than required by European standards.



Shock resistance, unbreakable domes

The polycabonate dome means the New Holland beacon dome is virtually unbreakable. Unbranded replacement domes, often made out of polymethacrylate, break frequently and are not very durable.

NEW HOLLAND BEACONS

LED BEACONS

AN UPGRADED LED BEACON REPLACEMENT






T5 AC	TS EC	T6 6
T7 SWB	T7 LWB	T7 HD



73331729	
Fixed Socket	

T5 AC	T5 EC	T6
T7 SWB	T7 LWB	T7 HD







High production quality

The pollen cab air filter features a good linear joint thanks to solid metal frame, providing optimal density of the layers to keep most of particles inside.



Smooth flow of best quality air

Thanks to proper construction and density of the Media, genuine cab air filters RETAIN dangerous particles & improve the flow of good quality air to the operator.



High capacity

The cab air filter must be able to store all the particles which accumulate until the next maintenance service.

The particles accumulated fall into 4 categories:

- Pollution
- Dust
- Bacteria
- Harmful particles, herbicides and fertilizers

NEW HOLLAND POLLEN FILTERS

We know that your professional activities mean you have to work outside on a daily basis, in changing weather conditions and with harmful particles. Only an original cabin filter will effectively protect the operator. This filter must be changed very regularly to maintain its optimal filtration properties. Air circulating in the cabin is purified of all the toxic particles. This device allows the quality of the air circulating in the cab to be controlled, and as such, is a key element in protecting the operator.





POLLEN FILTERS





THERE ARE 2 TYPES OF CARBON CAB AIR FILTERS:

- Activated carbon impregnated filter
- Granulated activated carbon filter



ACTIVATED CARBON IMPREGNATED FILTER

In addition to preventing dust and pollen from penetrating the cab of the tractor, this filter also filters out bad odors.



GRANULATED ACTIVATED CARBON FILTER

This filter traps dust, bad odors and most kinds of pollutions. Thanks to an additional layer of Activated Carbon, it ensures an extended Operator safety and comfort.

NEW HOLLAND CARBON FILTERS

Carbon air filters thanks to construction and filtering material gives you guarantee of the protection against aggressive combination of the particles. The cabin air with carbon ensures cleanest air for the operator from all accessible options.



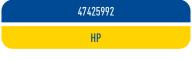


CARBON FILTERS



also available for TS, T6000, T7000, T7500





T5 AC	TS EC	T6 6
T7 SWB	T7 LWB	T7 HD

also available for T5000



47129095	

T5 AC	T5 EC	T6
T7 SWB	T7 LWB	T7 HD

also available for TNFA, TNNA, TNSA, TNVA, T4000









The quality of New Holland

All of the Accessories are top quality to maintain and increase value of your machine.



Additional and accessory mirrors

Increase the visibility and security of the sides and to the rear of the machine during your work and transportation.

Wide angle mirrors offer a perfect view, and 360° visibility is a key safety feature for operators and their surroundings. You can add any compatible mirror to control your attachments without turning around to look behind you.

NEW HOLLAND MIRRORS



710960024

Mirror installed on rear window grabrail to optimize view of the pick-up hitch.





719876014

Wide Angle Mirror (to replace standard mirror inside cab), for a view of the center rear of the tractor.

T5 AC	T5 EC	200	<u>T6</u>	60
T7 SWB	T7 LWB	della	T7 HD	do



718794034

Telescopic arms (x2) and rear view mirrors (x2)

To replace standard arms. Ideal for road transport as they allow the operator to see behind a 3 meter wide trailed or mounted implement.

T5 AC	1	T5 EC	150	T6	600
T7 SWB	<i>6</i>	T7 LWB	de 10	T7 HD	de



718210020

Rear view mirror.

Kit with left & right rear wide angle mirrors, for road transport. This improves the rear visibility while driving and can be retracted in width to fit narrow drive ways.

This is for T5 EC TMR models only.





718837070

Telescopic rear view mirrors.

Kit with left & right rear mirrors, for road transport. Can be retracted in width to fit narrow drive ways.
This is for T5 EC non-TMR models only.

T5 AC	T5 EC	-	T6	60
T7 SWB	T7 LWB	det	T7 HD	de



718210010

2 rear wide mirrors.

To improve rear visibility while driving. Can be retracted in width to fit narrow drive ways.

T5 AC	T5 EC	T6 6
T7 SWB	T7 LWB	T7 HD







STORAGE BOX

It provides a tidy storage space and it can be easily removed. Not suitable for machines fitted with navigation control.





Security

The coolbox and storage box will not move during your field work.



Quality

Genuine products, guarantee of quality.



Fit perfectly:

It is designed to fit with your cab and installation is very easy thanks to the instruction sheet provides with the kit.

NEW HOLLAND STORAGE BOX & COOLBOX

COOLBOX

Stay refreshed on the hottest days.

The optional portable coolbox mounted to the right of the operator seat can be easily removed for replenishment. Keep your food and drinks cool during your hard work.



DIA kit Coolbox with bracket





47789890

DIA kit Coolbox with bracket







non contractual picture



Our new models have excellent dust protection thanks to hidden ports for USB devices and SD memory cards. Oversized buttons make it easy to use in the field, and the latest software for Bluetooth add connectivity options to pair your personal devices. Get a clear, uninterrupted signal thanks to the improved antenna connection and vibration resistant circuits built in radio.



Suitable

Our radio are made to resists to dirty environments and dust.



echnology

The best technology with integrated bluetooth



High capacityGuarantee of Genuine parts.

NEW HOLLAND RADIO



73330924 New radio – BLUETOOTH







The steering wheel will, by necessity, experience wear during the service life of your machine. Replace it with a genuine part to keep your machine in good shape and maintain its value



Best fit of Genuine Parts and accessories

Your steering wheel will fit as well as it did from the factory.



Resistant Materials

You can feel the top quality materials used for production



Safety

Restrictions and top quality production processes ensure safety for the operator.

NEW HOLLAND STEERING WHEELS



84574824



T5 AC	TS EC	T6 6
T7 SWB	T7 LWB	T7 HD

5091213
Standard

T5 AC	3	T5 EC	1	T6	60
T7 SWB	det	T7 LWB	det	T7 HD	dillo







REVERSING ALARMS

Triggers a sonal alarm or light when a reverse gear is engaged - alerts by-standers that the vehicle is moving rearwards.









719161034	
Alarm + light	

T5 AC	T5 EC	<u>T6</u>	60
T7 SWB	T7 LWB	T7 HD	άξο



T5 AC	T5 EC	T6 6
T7 SWB	T7 LWB	T7 HD





Easy to use accessoryOnly 2,5 hours to install it on your



Exceptional reliability

Best in class features like loudness of reversing alarm (107dB(A)) or +/-15m visibility in night mode for camera for safe and convenient use.



Security

Increase the security of your daily work and protect the others.



Vibration dampened

Epoxy sealed and reinforced housing to survive harsher working environments like dust, moisture or high pressure washing.

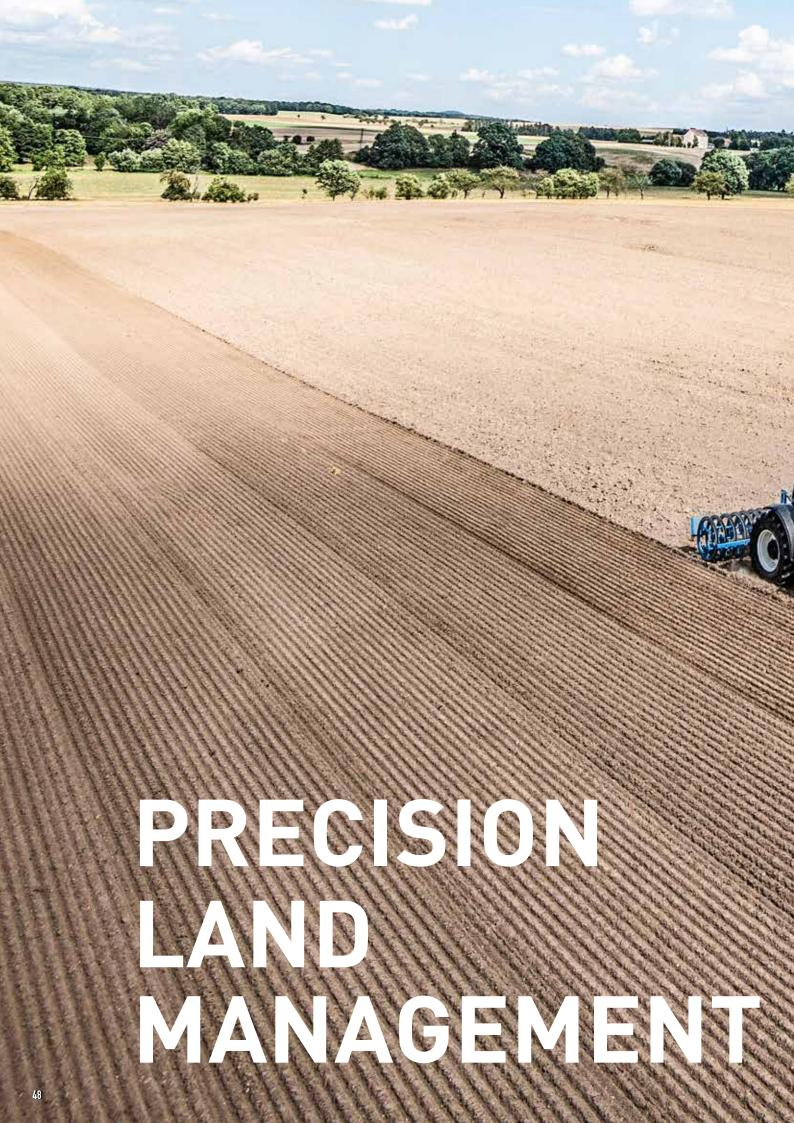
NEW HOLLAND SAFETY

REVERSING CAMERA 120°

A reversing camera helps you to see what is behind your machine. Offered cameras are resistant, waterproof and dustproof. Backlight control function and infrared night vision, provide better visibility.











INTELLISTEER - INTEGRATED STEERING

INTELLI

IntelliSteer is a fully integrated New Holland designed and developed Automatic Steering System. It is the ultimate guidance solution which offers complete machine direction control at the touch of a button. Uses a single integrated display with the IntelliView $^{\text{TM}}$ IV for machine functions, auto guidance, mapping and implement control.

The T3TM Terrain Compensation system uses sensors to calculate and correct the roll, pitch and yaw of the machine to help minimize skips and overlaps in areas with rolling terrain and rough ground.

NEW HOLLAND PLM



New Holland offers a full range of guidance solutions that can be tailored to suit your individual needs. With a full range of correction signals, New Holland's modular solution can be used on any machine. Intuitive, userfriendly interfaces mean you can use guidance with confidence. PLM® software analyses and plans your infield tasks so you can enjoy the benefits of more efficient farming. You'll be reducing inputs, saving money, as well as benefiting the environment. Reduced inputs mean reduced energy-intensive manufacturing and also less wastage and run off. More efficient coverage of your land boosts your profits and gives Mother Nature a helping hand.



ZTN156361-60 PLM Completion package (includes the PLM 372 antenna, Egnos and the Nav. controller III)



51479019 Intelliview IV Display

T5 AC	TS EC	T6 6
T7 SWB	T7 LWB	T7 HD

ZTN11240760SP

Bundle including RV55 Modem, AFS 372 Modem Cable, Passcode AFS 372 Upgrade to RTK

17 SWB	T7 LWB	T7 HD
T5 AC	TS EC	T6







NEW HOLLAND TRAILER HITCH & DRAWBAR

DRAW BARS

47961032 Assembly Drawbar for hydraulic pick up	47983353 Assembly Drawbar K80 APUH	47968780 Assembly drawbar cat 2 above 130KW	47968781 Assembly drawbar cuna above 130KW
T5 AC	T5 AC	T5 AC	T5 AC
82027758 Assembly drawbar swinging	87566051 Drawbar swinging Naso	87566048 Drawbar swinging EEC	87566049 Assembly drawbar swinging EEC
T5 AC T5 EC T6 T6 T7 SWB T7 LWB T7 HD	T5 AC T5 EC T6 T7 SWB T7 LWB T7 HD	T5 AC T5 EC T6 T7 SWB T7 LWB T7 HD	T5 AC T5 EC T6 T7 SWB T7 LWB T7 HD
47942375 Drawbar CEE with clevis	47981683 Drawbar cat 2	84229800 Assembly drawbar cat 3	47968778 Assembly drawbar cuna
T5 AC	T5 AC	T5 AC	T5 AC
47972855 Assembly Drawbar APUH cat 2	47968777 Assembly drawbar cat 2	87558072 Swinging drawbar Naso	47983345 Assembly drawbar APUH
T5 AC	T5 AC	T5 AC T5 EC T6 T7 SWB T7 LWB T7 HD T7 HD	T5 AC
82027971 Assembly drawbar roller	84129985 Drawbar	5180877 Drawbar CEE	82025930 Assembly Drawbar APUH mechanical
T5 AC T5 EC T6 T6 T7 LWB T7 HD T7 HD	T5 AC	T5 AC	T5 AC

TRAILER HITCH



47983331

Trailer hitch, AUTO 38mm

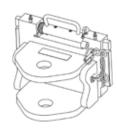
T5 AC	T5 EC	T6 6
T7 SWB	T7 LWB	T7 HD



47983337

Trailer Hitch K80

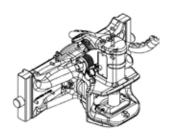
T5 AC	T5 EC	T6 6
T7 SWB	T7 LWB	T7 HD



48173954

Trailer hitch coupling Cuna D2

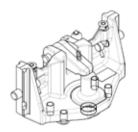
T5 AC	3	T5 EC	250	T6	60
T7 SWB	#F0	T7 LWB	det	T7 HD	do



47553620

Trailer hitch Coupling, auto 32mm

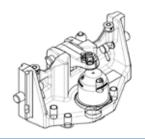
T5 AC	T5 EC	250	T6	60
T7 SWB	T7 LWB	det	T7 HD	do



47972830

Trailer Hitch Piton fix

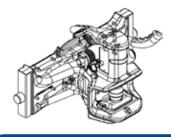
T7 SWB	T7 LWB	000	T7 HD	.
T5 AC	T5 EC	250	T6	60



47972832

Sliding trailer hitch K80

T7 SWB		T7 LWB		T7 HD	
T5 AC	200	T5 EC	200	T6	600



47539955

Trailer hitch Coupling, auto 38mm

T7 SWB	-	T7 LWB		T7 HD	
T5 AC	1	T5 EC	456	T6	60



47540256

Trailer hitch coupling manual

T7 SWB	T7 LWB	T7 HD
T5 AC	T5 EC	T6 6



48173958

Trailer hitch coupling Cuna C

T5 AC	T5 EC	T6 6
T7 SWB	T7 LWB	T7 HD 🦚





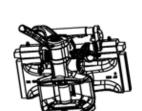
5199447

Swinging trailer hitch

T5 AC	1	T5 EC	1	T6	60
T7 SWB	dir.	T7 LWB	diffe	T7 HD	do

48177687

Hitch support











Sliding trailer hitch automatic





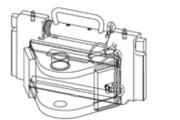
47942361	
Swinging trailer hitch	

T5 AC	T5 EC	T6	600
T7 SWB	T7 LWB	T7 HD	do



48173956 Trailer hitch D3 CUNA

T5 AC	T5 EC	T6 650
T7 SWB	T7 LWB	T7 HD



T7 HD

47553609

Steering guidance K80 ball

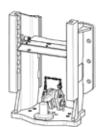
T7 LWB

T7 SWB

48173952

Trailer hitch coupling Cuna C

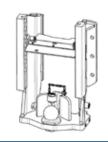
T5 AC	T5 EC	Æ,	T6	60
T7 SWB	T7 LWB	diff)	T7 HD	000



48177689

Hitch support with piton

T5 AC	T5 EC	Æ	T6	60
T7 SWB	T7 LWB	100	T7 HD	dillo



48177690 Hitch support K80

T5 AC	T5 EC	Æ.	T6	60
T7 SWB	T7 LWB	450	T7 HD	do





Safety

Fenders will allow you to ensure your visibility is maintained through adverse weather conditions and inconsistent terrain.



Genuine

They can be installed really quickly at your dealership and they are designed to fit perfectly with your tractor.

The DIA kits fenders are an excellent cab protection from mud splashes and rocks. The option dynamic fenders allows a tighter steering radius, in particular at narrower track settings.

NEW HOLLAND FENDER EXTENSIONS




710860521

DIA kit. Fixed front fenders



718487040

DIA kit. Dynamic front fenders 400 mm





718826070

DIA kit. Dynamic front fenders 480 mm

T5 AC	TS EC	T6 6
17 SWB	T7 LWB	17 HD

718487001

DIA kit. Dynamic Front Fenders 410 mm

T5 AC	TS EC	T6
T7 SWB	T7 LWB	T7 HD

718826001

DIA kit. Dynamic Front Fenders 480 mm

T5 AC	TS EC	T6
T7 SWB	T7 LWB	17 HD

710869134

DIA kit. Rear Fender small extensions

TS AC	TS EC	T6
17 SWB	T7 LWB	17 HD

718510024

DIA kit. Dynamic Front Fenders 420 mm

T5 AC	TS EC	T6
17 SWB	T7 LWB	17 HD

718511024

DIA kit. Dynamic Front Fenders 480 mm

T5 AC	TS EC	T6
T7 SWB	T7 LWB	T7 HD

718775024

DIA kit. Dynamic Front Fenders 540 mm

T5 AC	TS EC	T6
T7 SWB	T7 LWB	17 HD

718293014

DIA kit. Rear Fender extension 75 mm

T5 AC	TS EC	T6
17 SWB	T7 LWB	17 HD

718601014

DIA kit. Rear Fender extension 150 mm

T5 AC	TS EC	T6 6
T7 SWB	T7 LWB	17 HD

719167064

DIA kit. Dynamic Front Fenders 480 mm

T5 AC	TS EC	T6
T7 SWB	T7 LWB	17 HD

718776044

DIA kit. Dynamic Front Fenders 620 mm

T5 AC	TS EC	T6
T7 SWB	T7 LWB	17 HD

718776064

DIA kit. Dynamic Front Fenders 620 mm

T5 AC	TS EC	T6
T7 SWB	T7 LWB	17 HD

710869104

DIA kit. Rear fender extension

T5 AC	TS EC	T6 6
T7 SWB	T7 LWB	17 HD

710869144

DIA kit. Rear Fender extension - narrow

T5 AC	TS EC	T6
17 SWB	T7 LWB	17 HD

718293044

DIA kit. Rear Fender extension - wide

T5 AC	TS EC	T6
T7 SWB	T7 LWB	17 HD

718776054

DIA kit. Dynamic Front Fenders 620 mm

T5 AC	TS EC	T6
T7 SWB	T7 LWB	17 HD

731023014

DIA kit. Dynamic Front Fenders 680 mm

17 SWB	T7 LWB	17 HD
T5 AC	T5 EC	T6

NEW HOLLAND OVERVIEW HARVESTING

To be successful in your farming business you need your machines to be powerful, easy to use and capable of performing at their best in the toughest conditions. You need technologies that cut your fuel consumption and operating costs. You need to work fast and efficiently. New Holland helps you meet these demands with innovative technologies created from listening to what customers need.

We also know that stock product to fit your expectations need to be enriched with additional equipment. Below you can find range of harvesting machines and accessories which can be fitted for your comfort and better efficiency.

CX5-6

STAGE 4B

CX5.80 CX6.80 CX5.90 CX6.90





CX7-8

STAGE 4B - STAGE V - MY18/19/20/21

CX8.70 CX7.80 CX8.80 CX7.90







CR

CR REVELATION - STAGE 4B - STAGE V - MY18/19/20/21

CR7.80 CR8.80 CR9.80 CR10.90

CR7.90 CR8.90 CR9.90



FR

FR FORAGE CRUISER

FR480 FR650 FR920

FR550 FR780

BIGBALER PLUS

Standard, Packer Cutter & Rotor Cutter — MY18/19/20/21

870 1270 890 1290









NEW HOLLAND CR — ROTARY COMBINE



Proximity Mirror

A fixed wide angle Mirror that allows the driver to look at the immediate proximity of the right hand traction tyre. It is mounted on the same support as the normal mirrors.



MY 2016-2021

51538882

Handheld Light in cabine

Mounted on the UCM cover on the right hand side of the seat.



MY 2019-2021

47835803

Cabine Printer

Used to print all sub-menu information.



MY 2017-2021

47706577

Cup Holder

Double cup holder, clicks onto the display sliding rail



MY 2015-2021

5 47674481

Moisture Sensor

Fitted on the grain elevator to check the grain moisture.



MY 2012-2021

51443288

Grain Flow Sensor

Can be installed together with the moisture sensor to measure mass flow.



MY 2019-2021

47822761

Camera Kit

The camera can be mounted where ever required around the machine with the harness connecting to the right hand side console. Up to 3 cameras can be connected. The operator will be able to select between the camera input and the run screens. Each camera input will be displayed over the full screen.



MY 2015-2021

47994967

Heated Floormat

To keep feet warm during cold harvest days, an optional heated floormat can be installed on the cab floor. The floormat can be plugged into the 12V socket on the left side of the operator seat and easily been turned on or off with a switch on the harness. The heated floormat provides electric heating power in a dedicated surface area around the operator's feet.



MY 2019-2021

47810871

Hand Cleaning Station

The Hand Wash Station consists of a water tank with tap.
The station is easily accessed from the left side of the machine, near the cab access ladder.



MY 2018-2021

84149941

Grainpan Side Slope

When harvesting on slopes, Grain Pan Floating Dividers can be installed on the Grain Pan to avoid overloading the sides of the cleaning shoe. These Dividers can remain installed for all crops.



MY 2010-2021

47904798

Unloading Auger Down to Spout

The Chute will add approximately 0.9m (3ft) to the effective unloading length when compared to the original "down" Spout. To ensure the Chute is vertical when in the fully forward position for unloading, it is positioned at an angle of 13.5° when in the transport cradle.



MY 2018-2021





NEW HOLLAND CX — CONVENTIONAL COMBINE

47869654

Proximity Mirror

A fixed wide angle Mirror that allows the driver to look at the immediate proximity of the right hand traction tyre. It is mounted on the same support as the normal mirrors.



MY 2017-2021

47835803

Cabine Printer

Used to print all sub-menu information.



MY 2018-2021

47706577

Cup Holder

Double cup holder, clicks onto the display sliding rail



MY 2016-2021

47994967

Heated Floormat

To keep feet warm during cold harvest days, an optional heated floormat can be installed on the cab floor. The floormat can be plugged into the 12V socket on the left side of the operator seat and easily been turned on or off with a switch on the harness. The heated floormat provides electric heating power in a dedicated surface area around the operator's feet.



MY 2019-2021

48057254 Camera Kit

The camera can be mounted where ever required around the machine with the harness connecting to the right hand side console. Up to 3 cameras can be connected. The operator will be able to select between the camera inputs and the run screens. Each camera input will be displayed over the full screen.





47876355 **Moisture Sensor**

Fitted on the grain elevator to check the grain moisture.







MY 2017-2021



Grain Flow Sensor

Can be installed together with the moisture sensor to measure mass flow.







MY 2019-2021







NEW HOLLAND FORAGE HARVESTER



Portable LED light with battery and magnetic support for cabine.



MY 2021



Cabine Printer

Used to print all sub-menu information.



MY 2018-2021



Crop Analysis Sensor

Crop analysis sensor, including spout door and wear plate for standard spout



MY 2021

51473626

Pneumatic horn

The louder horn is to improve communication in the field. It does not replace the current horn, it is an additional option. Sound is 118dB at 2 meters distance.

Dual trumpets of 180Hz and 150Hz.



MY 2020-2021

47811093

Camera Kit

The camera can be mounted where ever required around the machine with the harness connecting to the right hand side console. Up to 3 cameras can be connected. The operator will be able to select between the camera inputs and the run screens. Each camera input will be displayed over the full screen.



MY 2016-2020



Moisture Sensor

Located in the rear Spout cover. includes the dummy plate to exchange with the Moisture Sensor when Moisture logging is not required. This is done to extend the lifetime of the Sensor when working in abrasive crop conditions.



MY 2019-2021

47699882

Cool Box

The Cool Box can be placed under the instructor's seat.
The Cool Box comes with power leads for
12/24 VDC and for 230VAC. The Cool Box is
removable so the driver can take it with him.



MY 2016-2021



439687001

IntelliFill™

The IntelliFill™ system allows the operator to fill a trailer accurately and with minimal losses, even when visibility is limited. Following a front-to-rear or rearto-front pattern, the automatic trailer tracking system uses a specialised 3D NIR sensor mounted under the spout to guide the crop flow into the trailer. The system ensures a uniform fill whether the trailer is alongside the Forage Harvester, or following, in the case of starting new fields. The system can accurately control the crop flow trajectory even when operating at night.



MY 2021

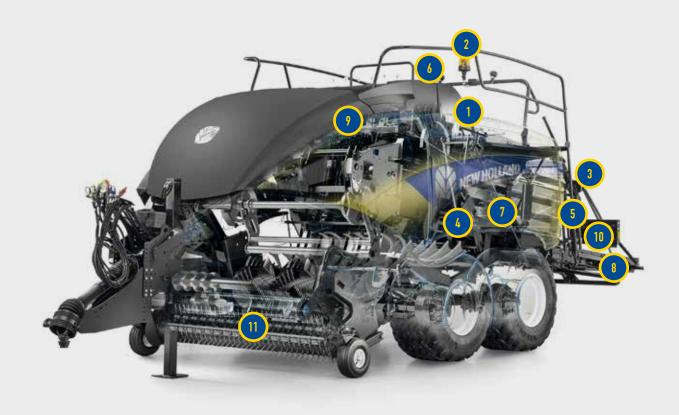
51439749

Yield sensor

The Yield Sensor indicates the crop mass flow during harvest. A Sensor in the feed roll area measures the amount of opening of the feed rolls, and derives the tonnage of crop passing through the Forage Harvester using the signal from the Moisture sensor or based on the manual Moisture % input in the display.



MY 2019-2021



NEW HOLLAND





2 48187100

48099941

47964855

Toolbox on Top Service Deck

LED Beacon

Partial Bale Eject

Partial Bale Eject

Toolbox positioned on the top service deck, close to the knotter area

For optimal visibility

Fitted in addition to Standard Bale Eject. Two tines on each rail will eject a bale sticking out of the bale chamber without touching the (untied) bale in process.

Fitted in addition to Standard Bale Eject. Two tines on each rail will eject a bale sticking out of the bale chamber without touching the (untied) bale in process.













BB PLUS

MY 2018-2021

MY 2018-2021

BB Plus 870-890 / MY 2018-2021

BB Plus 1270-1290 / MY 2018-2021





Quick Fill Pump

Using the Grease reservoir Fill Pump prevents dust and dirt contamination inside the Greasing circuit during refill.



BB PLUS

MY 2013-2021

5 84600138

Mechanical Bale Counter

In addition to the Bale Counter functions provided on your monitor, a mechanical bale counter can be installed on the Baler.



BB PLUS

MY 2013-2021

6 48149845

Camera + Additional Montior

Camera and additional high resolution monitor. Camera used to optimize view at the rear of the baler.



BB PLUS

MY 2019-2021

51428551

Moisture Sensor (Rub Pad)

Dual rubpad type moisture sensor, displays on the go moisture content workscreen.

Moisture capture in logging isoXML (option).



BB PLUS

MY 2020-2021

48094181

Roller Bale Chute

For smooth Bale drop and in cab Bale drop indication. The Chute is lifted and lowered hydraulically from the back of the Baler.



BB PLUS

BB Plus 870-890 / MY 2018-2021

8 48024685

Roller Bale Chute

For smooth Bale drop and in cab Bale drop indication. The Chute is lifted and lowered hydraulically from the back of the Baler.



BB PLUS

BB Plus 1270-1290 / MY 2018-2021

47602288

Pneumatic Knotter Blow-off (With Compressor)

Pneumatic knotter blow off including compressor, to be used in combination with tractors without pneumatic brakes



BB PLUS

BB Plus 870-890 / MY 2015-2021

47602289

Pneumatic Knotter Blow-off (With Compressor)

Pneumatic knotter blow off including compressor, to be used in combination with tractors without pneumatic brakes



BB PLUS



BB Plus 1270-1290 / MY 2015-2021

47361569

Pneumatic Knotter Blow-off

Pneumatic Knotter Blow-off This extra Knotter Blow Off Kit is making use of compressed air and can be used in combination with the existing standard electrical fan cleaning system for heavy duty cleaning performance. This Kit can only be used in combination with a Tractor equipped with Pneumatic Braking System. Can be adjusted to blow from under the Knotters or above the Knotters.



BB PLUS



MY 2013-2021

10 48043464

ActiveWeigh™ -**Bale Weighing System**

ActiveWeigh™ -Bale Weighing System
Highly accurate (+/- 2%) weighing on-the-go, without slowing down or stopping the baling process. - Isolation of the bale from next bale and

- non-weighing part of bale chute.
 Can handle different bale dimensions.
- Can cope with different crops and crop conditions.
- Functions independently of slopes or machine movements.



BB PLUS

BB Plus 870-890 / MY 2019-2021

10 47976967

ActiveWeigh™ -**Bale Weighing System**

Highly accurate (+/- 2%) weighing on-the-go, without slowing down or

- stopping the baling process.
 Isolation of the bale from next bale and non-weighing part of bale chute.
 - Can handle different bale dimensions.
- Can cope with different crops and crop conditions.
- Functions independently of slopes or machine movements.



BB PLUS

BB Plus 1270-1290 / MY 2019-2021

51430492

Polyurethane Pick-up Guards Rotor

Set of 5 polyurethane pick-up guards in New Holland Yellow

51430489

Polyurethane Pick-up Guards Rotor

Set of 5 polyurethane pick-up guards in New Holland Yellow



BB PLUS



All Standard & Packer Cutter BigBalers / MY 2021



BB PLUS

Only for Rotor Cutter BigBalers / MY 2021



The Fluids and Lubricants Recommended by NEW HOLLAND





AMBRA range of products is the result of a co-engineering between PETRONAS Lubricants International and NEW HOLLAND in order to maximize the performance and reliability of machineries thus optimizing the TCO (Total Cost of Ownership).

